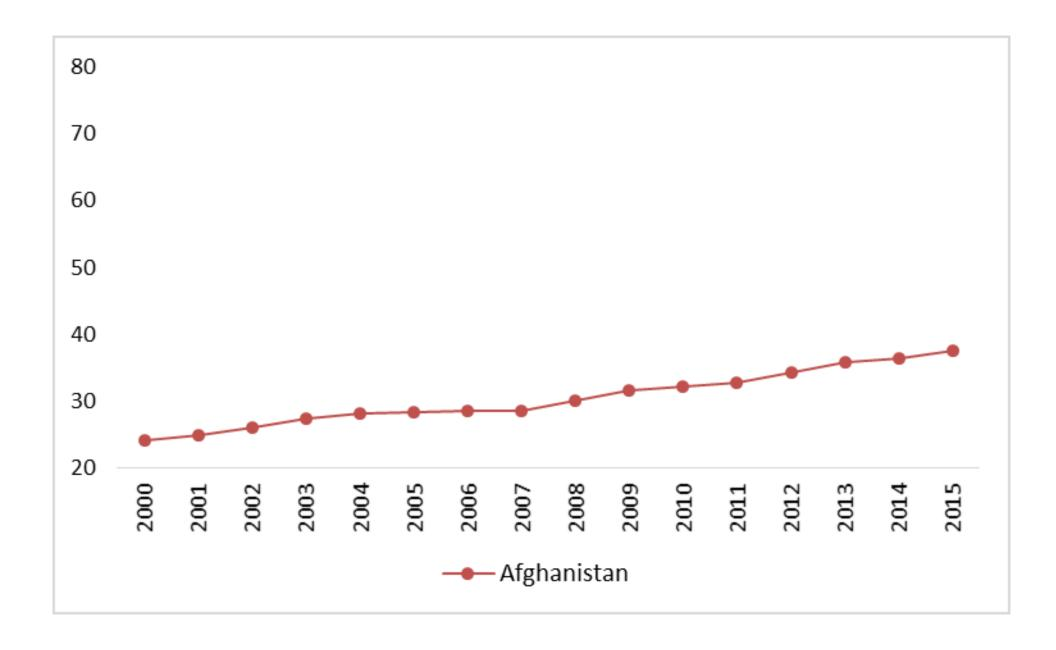
# Managing Growth for Social Inclusion

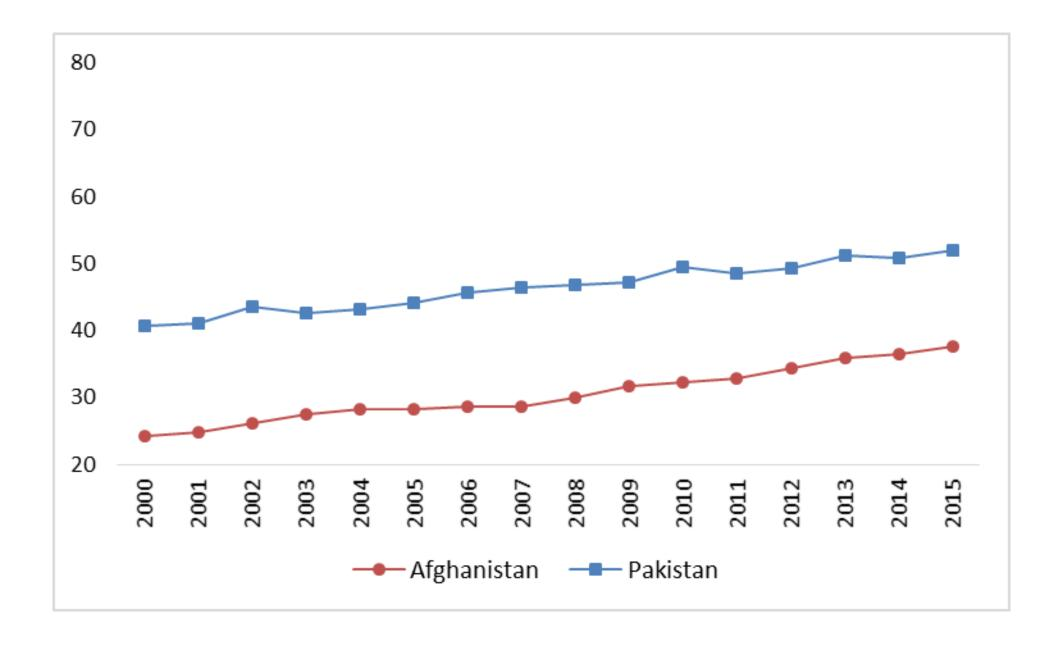
**Selim Raihan** 

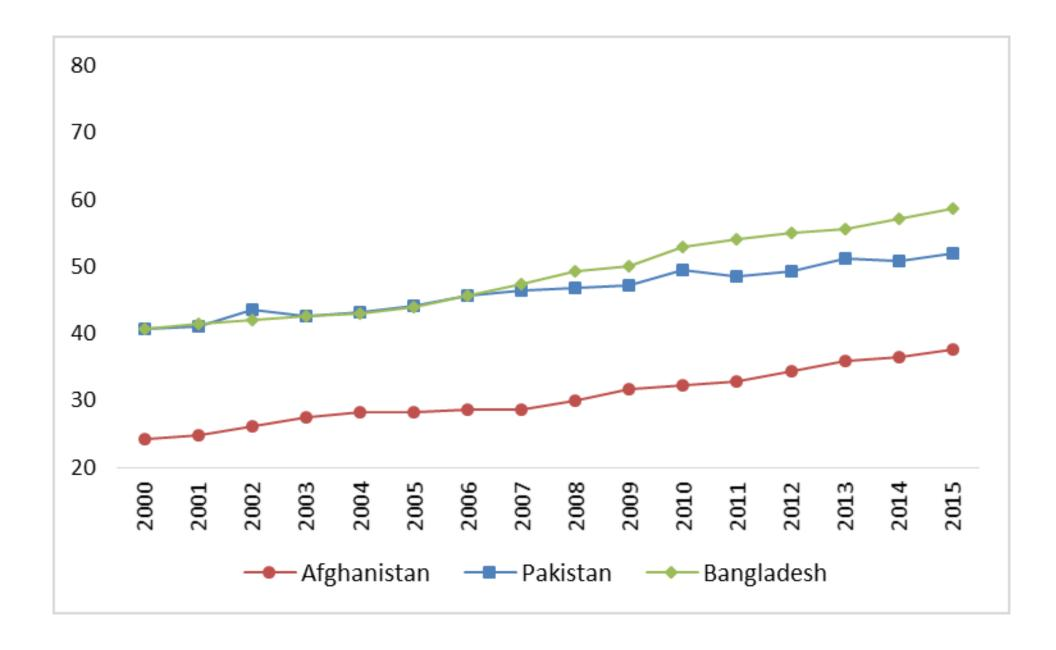
February 18, 2017

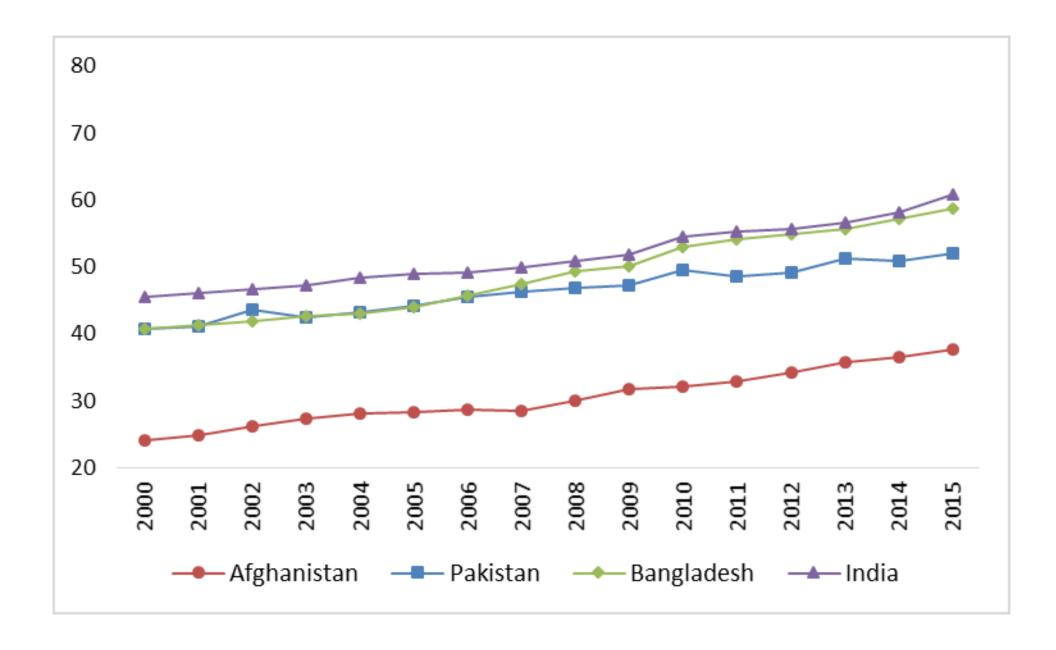
#### Social Inclusion Index

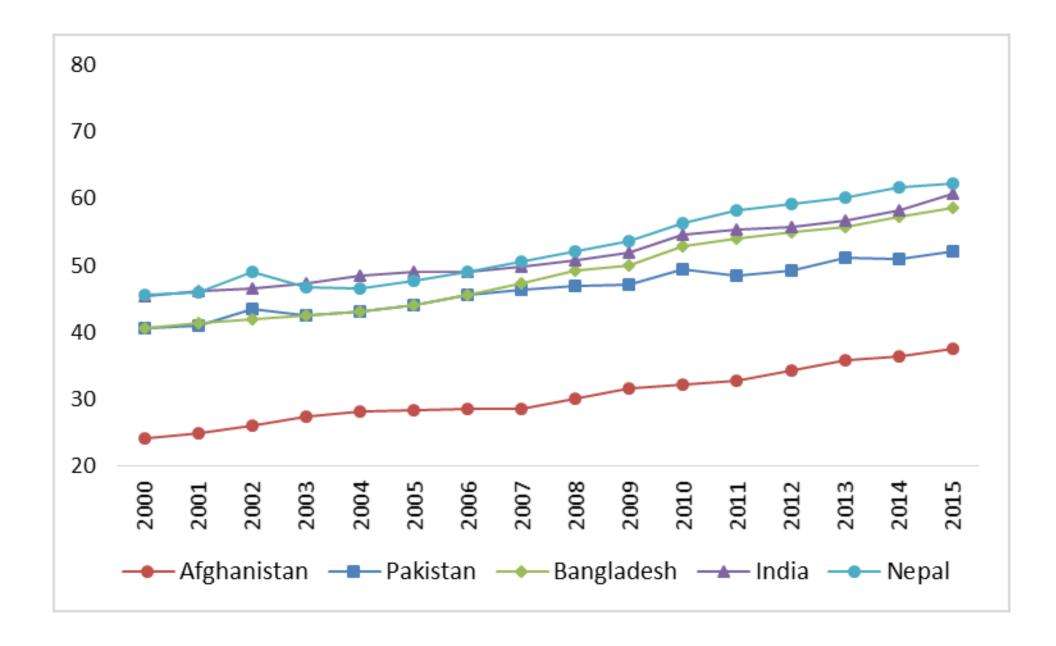
- 156 countries
- Time period: 2000-2015 (16 years)
- 26 variables:
  - Percentages of population with access to electricity, improved sanitation facilities and improved water sources (rural, urban),
  - Average years of schooling,
  - cost of business start-up procedures (% of GNI per capita),
  - mobile cellular subscriptions (per 100 people),
  - forest area (% of land area),
  - labor force participation rate (total, female),
  - life expectancy at birth (total, female),
  - infant mortality rate and under-5 mortality rate (total, female),
  - maternal mortality ratio,
  - gini index, and
  - 6 institutional variables from the World Governance Indicators
    - voice and accountability, political stability, government effectiveness, regulatory quality, rule of law, and control of corruption.

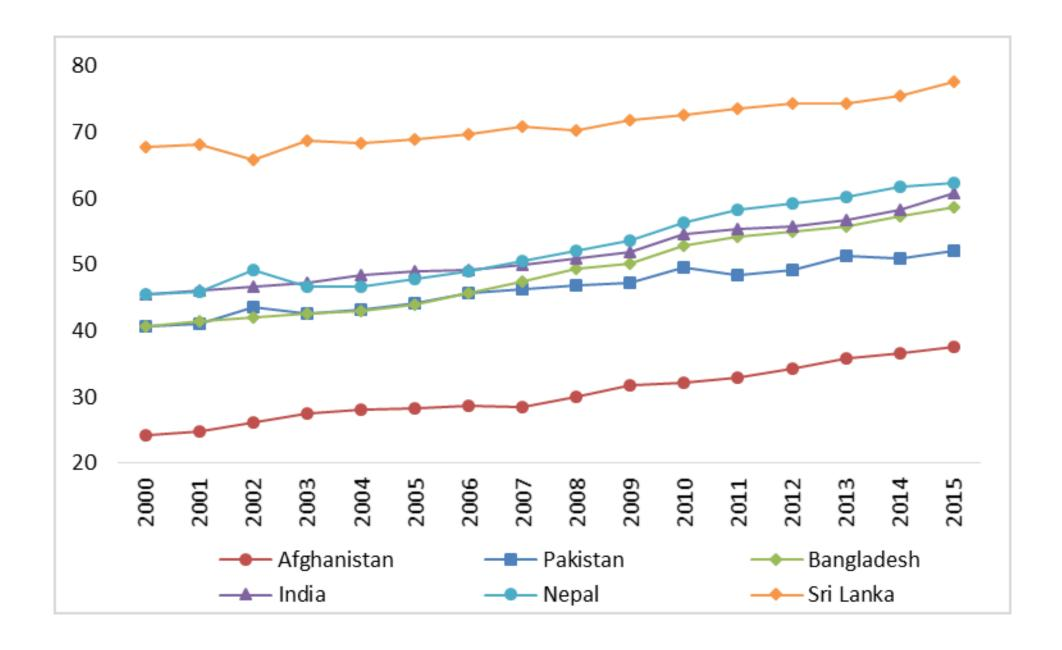












#### Between 2000 and 2015

	Point change	% change
Afghanistan	13.47	55.8
Bangladesh	18.06	44.4
Bhutan	18.98	37.8
India	15.35	33.8
Maldives	12.75	20.6
Nepal	16.77	36.8
Pakistan	11.33	27.8
Sri Lanka	9.84	14.5

#### Between 2000 and 2015

	Point change	% change
Afghanistan	13.47	55.8
Bangladesh	18.06	44.4
Bhutan	18.98	37.8
India	15.35	33.8
Maldives	12.75	20.6
Nepal	16.77	36.8
Pakistan	11.33	27.8
Sri Lanka	9.84	14.5

	2000	2015
Afghanistan	156	153
Bangladesh	118	112
Bhutan	103	89
India	109	108
Maldives	81	66
Nepal	108	105
Pakistan	117	119
Sri Lanka	60	55

	2000	2015
Afghanistan	156	153
Bangladesh	118	112
Bhutan	103	89
India	109	108
Maldives	81	66
Nepal	108	105
Pakistan	117	119
Sri Lanka	60	55

	2000	2015
Afghanistan	156	153
Bangladesh	118	112
Bhutan	103	89
India	109	108
Maldives	81	66
Nepal	108	105
Pakistan	117	119
Sri Lanka	60	55

	2000	2015
Afghanistan	156	153
Bangladesh	118	112
Bhutan	103	89
India	109	108
Maldives	81	66
Nepal	108	105
Pakistan	117	119
Sri Lanka	60	55

	2000	2015
Afghanistan	156	153
Bangladesh	118	112
Bhutan	103	89
India	109	108
Maldives	81	66
Nepal	108	105
Pakistan	117	119
Sri Lanka	60	55

